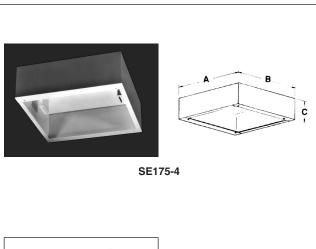
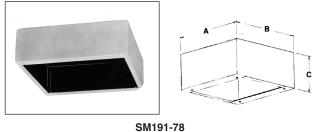
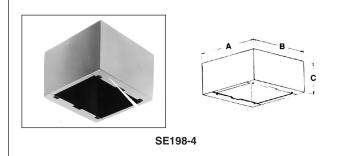


SQUARE SURFACE ENCLOSURES FOR 4" AND 8" LOUDSPEAKERS







FEATURES

- Enables Surface Installation of 4" and 8" Loudspeakers
- Versatile Enclosures Mount a Variety of Torsion-Spring and Screw Mount Atlas Sound Baffles

APPLICATIONS

Utilize Atlas Sound square protective enclosures for surface installation of 4" (102mm) and 8" (203mm) loudspeakers in a wide range of commercial and industrial applications. Models are offered in various depths and for torsion and screw-mount application of square Atlas Sound baffles.

GENERAL DESCRIPTION

Atlas Sound square protective enclosures are attractive and cost-effective assemblies that mount a variety of square Atlas Sound baffles. All models are of welded CRS construction and undercoated to minimize mechanical and acoustical resonance. Units feature a textured white epoxy finish.

SE175-4. Aesthetically pleasing and versatile enclosure will accommodate standard 8" (203mm) dia. loudspeakers and the corresponding torsion-spring and screw-mount baffles. If an Atlas Sound torsion-mount baffle is selected, the assembled unit will be completely void of any visible hardware.

SM191-78. Deluxe enclosure provides an architecturally pleasing appearance with crisp clean lines that blend well with most building interiors. Unit accommodates standard 8" (203mm) dia. loudspeakers and the corresponding screw-mount baffles. Model is also available in a high-performance extra-depth (8" deep) version with acoustic fiberglass. For additional information, refer to technical literature titled "Enclosures for Extended 8" Loudspeaker Performance" (SL3-1401).

SE198-4. Contemporary enclosure accommodates standard 4" (102mm) loudspeakers and the corresponding square screw-mount baffle.

ARCHITECT AND ENGINEER SPECIFICATIONS

Surface enclosure shall be Atlas Sound Model _____. It shall be of welded CRS and contain undercoating to minimize mechanical/ acoustical resonances. Finish shall be textured white epoxy. Unit shall mount Atlas Sound baffle Model _____ and (4", 8") loudspeaker Model _____.

ENCLOSURES FOR 8" (203MM) LOUDSPEAKERS							
	DIMENSIONS			MOUNTS			
MODEL	Α	В	С	SQUARE BAFFLE MODELS			
SE175-4	11%" (295mm)	11%" (295mm)	4" (102mm)	(T)161-8, T620-8, PG-19			
SM191-78	12¾"(324mm)	12¾"(324mm)	4" (102mm)	19-8, 164-8			

ENCLOSURES FOR 4" (102MM) LOUDSPEAKERS							
		MOUNTS					
MODEL	Α	В	С	SQUARE BAFFLE MODELS			
SE198-4	7½" (181mm)	7½" (181mm)	4%8" (111mm)	161-4			

Specifications subject to change without notice



1601 JACK MCKAY BLVD. / ENNIS, TEXAS 75119 U.S.A. TELEPHONE: (800) 876-3333 / FAX (800) 765-3435

AtlasSound.com

© 2002 Atlas Sound LP Printed in U.S.A. 000202 SL3-1483